

PYRAMID

ISOMETRIC VIEW



© NOV 20, 2017

www.acurlite.com

570.759.6882

EZ LITE SYSTEM

SCALE:

N.T.S.

DETAILS

DRAWN BY:

K.A.M.

CHECKED BY:

C.H.M.

DATE - ISSUE:

11/20/17 - A

SHFFT:

SAMPLE

GENERAL NOTES

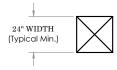
▶ PRE-ASSEMBLED - PRE-GLAZED - EZ TO INSTALL

ALL UNITS SHIP FROM ACURLITE'S FACTORY COMPLETE AND READY TO INSTALL ON, A PRE-ENGINEERED CURB BY OTHERS. ACURLITE PROVIDES THE REQUIRED ZINC PERIMETER CURB FASTENERS, DOW CORNING 795 SILICONE FOR BED SEALANT STANDARD WITH ALL UNITS.

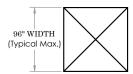
• CUSTOM SIZES - PER PROJECT REQUIREMENTS

ACURLITE'S SYSTEM IS DESIGNED AND ENGINEERED TO BE VERSATILE. EACH SKYLIGHT IS ENGINEERED TO MEET OR EXCEED THE PROJECT'S SPECIFIC REQUIREMENTS. PLEASE CONSULT OUR FACTORY REGARDING CAPABILITIES AND AVAILABILITY OF YOUR NEEDS.

MINIMUM SIZE:



MAXIMUM SIZE:



PER PROJECT SPECIFIC LOADING REQUIREMENTS, SHIPPING, SITE LOGISTICS & GLAZING FABRICATION CAPABILITIES.

PROJECT SPECIFIC ACCOMMODATION

ALL DESIGN PARAMETERS AND DETAILS HEREIN ARE FOR REFERENCE ONLY AND SUBJECT TO CHANGE PER ACURLITE PROJECT PROPOSAL, SPECIFIC SITE CONDITIONS, ACURLITE P.E. ANALYSIS, AND GOVERNING CODE REQUIREMENTS. PLEASE CONSULT FACTORY FOR PROJECT SPECIFIC DETAILS.

1. WARRANTY

ACURLITE MATERIAL WARRANTY COVERS ALL ASSEMBLY AND SEALING PERFORMED IN OUR FACTORY. PASS THROUGH WARRANTY PROVIDED FOR FINISH AND GLAZING PER VENDOR / MANUFACTURER. ACURLITE CANNOT TAKE RESPONSIBILITY, NOR WARRANT INSTALLATION, MODIFICATION AND/OR DAMAGE BY OTHER PARITIES. PLEASE REFER TO ACURLITE WARRANTY DOCUMENT FOR COMPLETE DETAILS.

2. INSTALLATION

NOTES & DETAILS HEREIN ARE FOR REFERENCE ONLY. PLEASE REFER TO ACURLITE'S EZ-LITE INSTALLATION MANUAL FOR COMPLETE DETAILS REGARDING INSTALLATION AND MAINTENANCE PROCEDURES.

3. OPTIONS

FULL RANGE OF STANDARD / CUSTOM COLORS AND FINISH TYPES ARE AVAILABLE UPON REQUEST.

GLASS THICKNESS RANGE FROM 5/16" TO 1-5/16" REQUIRED THICKNESS PER AAMA GUIDELINES MAKE UP PER ARCHITECT / PROJECT SPECIFICATION.

CONSULT FACTORY FOR PROJECT SPECIFIC REQUIREMENTS REGARDING ADDED INSULATION, CURB ATTACHMENT, ETC.

4. CURB BY OTHERS

CURB MUST RESIST ALL LOADS / REACTIONS IMPOSED BY SKYLIGHT. ACURLITE TO PROVIDE P.E. STAMPED CALCULATIONS, NOTING THOSE SPECIFIC LOADS / REACTIONS IMPOSED ON THE CURB. THE RESPONSIBLE ENGINEER OF RECORD TO VERIFY AND APPROVE.

CURB MUST BE FLAT, LEVEL AND SQUARE TO ACCEPT SKYLIGHT. FOLLOW INDUSTRY STANDARD TOLERANCES. NOT BY ACURLITE - PROVIDED BY OTHERS.

SOME LOCAL CODES MAY DICTATE THE CURB BE CONSTRUED OF MATERIALS DIFFERENT THAN DETAILED ON THESE DRAWINGS, PLEASE CONSULT FACTORY FOR YOUR SPECIFIC NEEDS.

570.759.6882

EZ LITE SYSTEM DETAILS

SCALE:

N.T.S.

DRAWN BY:

K.A.M.

CHECKED BY:

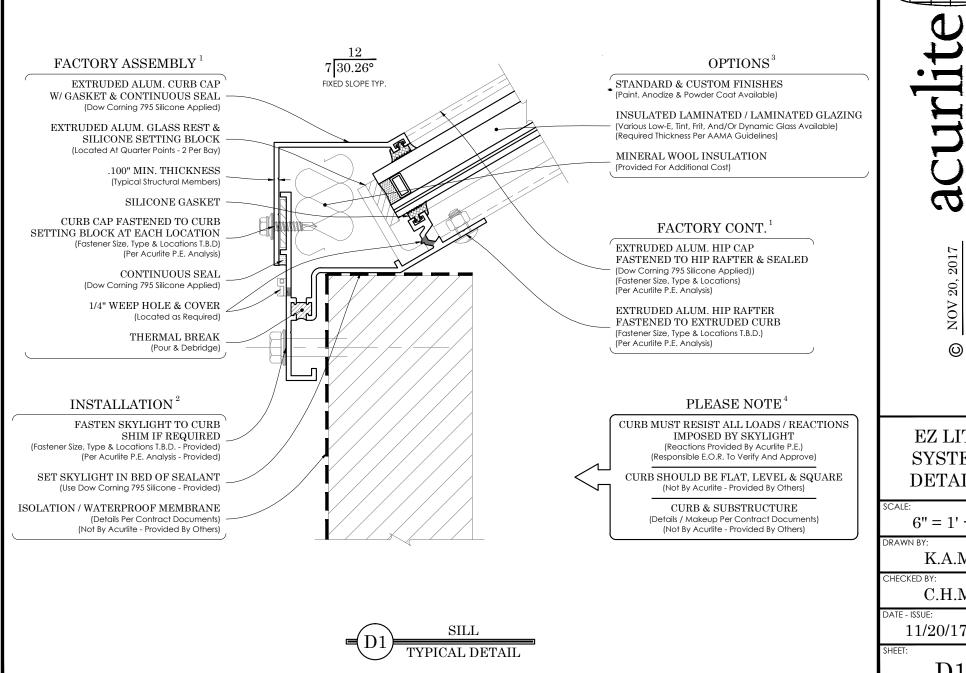
C.H.M.

DATE - ISSUE:

11/20/17 - A

SHEET:

D0



Skylights,

www.acurlite.com

570.759.6882

EZ LITE **SYSTEM DETAILS**

6'' = 1' - 0''

K.A.M.

C.H.M.

11/20/17 - A

D1

OPTIONS³

STANDARD & CUSTOM FINISHES (Paint, Anodize & Powder Coat Available)

INSULATED LAMINATED / LAMINATED GLAZING

(Various Low-E, Tint, Frit, And/Or Dynamic Glass Available) (Required Thickness Per AAMA Guidelines)

MINERAL WOOL INSULATION $_{\bullet}$

(Provided For Additional Cost)

FACTORY ASSEMBLY 1

EXTRUDED ALUM. SNAP CAP

HIP CAP FASTENED TO HIP RAFTER & SEALED

(Dow Coring 795 Silicone Applied) (Fastener Size, Type & Locations T.B.D) (Per Acurlite P.E. Analysis)

EXTRUDED ALUM, HIP CAP

W/ GASKET & CONTINUOUS SEAL (Dow Coring 795 Silicone Applied)

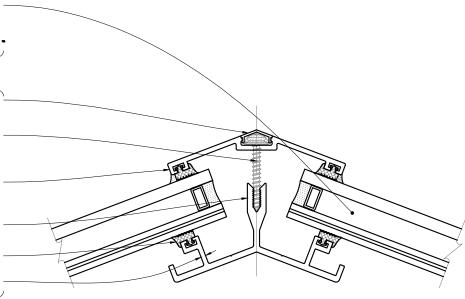
EXTRUDED ALUM. HIP RAFTER

(Reinforcement As Required) (Per Acurlite P.E. Analysis)

SILICONE GASKET

.100" MIN. THICKNESS

(Typical Structural Members)



sales@acurlite.com

www.acurlite.com

570.759.6882

NOV 20, 2017

EZ LITE SYSTEM **DETAILS**

SCALE:

6'' = 1' - 0''

DRAWN BY:

K.A.M.

CHECKED BY:

C.H.M.

DATE - ISSUE:

11/20/17 - A

SHEET:

D2

HIP RAFTER TYPICAL DETAIL

$\mathbf{OPTIONS}^{^{3}}$

STANDARD & CUSTOM FINISHES (Paint, Anodize & Powder Coat Available)

INSULATED LAMINATED / LAMINATED GLAZING
(Various Low-E, Tint, Frit, And/Or Dynamic Glass Available)
(Required Thickness Per AAMA Guidelines)

MINERAL WOOL INSULATION (Provided For Additional Cost)

FACTORY ASSEMBLY 1

EXTRUDED ALUM. HIP RAFTER

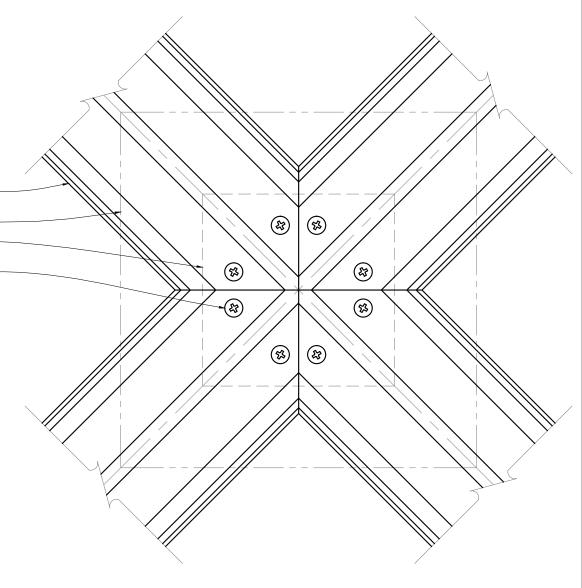
(Reinforcement As Required) (Per Acurlite P.E. Analysis)

1/16" FORMED ALUM. PEAK CAP ABOVE

1/4" FORMED ALUM. PEAK PLATE

HIP RAFTER FASTENED TO PEAK PLATE

(Fastener Size, Type, Locations T.B.D.) (Per Acurlite P.E. Analysis)



PEAK TYPICAL DETAIL

sales@acurlite.com

www.acurlite.com

570.759.6882

NOV 20, 2017

EZ LITE SYSTEM **DETAILS**

SCALE:

6'' = 1' - 0''

DRAWN BY:

K.A.M.

CHECKED BY:

C.H.M.

DATE - ISSUE:

11/20/17 - A

SHEET:

D3